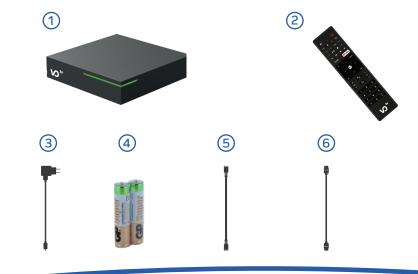


1 In the Box



- Set Top Box
- 4 AAA Bateries

- Remote Control
- 5 Ethernet Cable

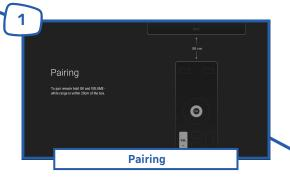
- 3 Power Supply
- 6 HDMI Cable

2 Remote Control Unit



3 Quick Start

The following highlighted steps describe how to quickly set up your TV service. More details can be found in the user guide.



Pair your remote control by holding OK and VOL-





Select your Wi-Fi network or connect via Ethernet connected to your home router.



It is recommended to sign in with your $Google^{TM}$ account in order to access the Google $Play^{TM}$ store.



Navigate to your preferred feature and start enjoying the service.

4 Safety Information

Please read all of the instructions before operating the device for the first time and retain for future reference

Careful!

- Only use attachments/accessories specified or provided by the manufacturer (such as the
 exclusive supply adapter, battery etc.).
- Please refer to the information on the product enclosure for electrical and safety information before installing or operating the apparatus.
- To reduce the risk of fire or electric shock, do not expose this apparatus to rain or moisture.
- The ventilation should not be impeded by covering the ventilation openings with items, such as newspaper, tablecloths, curtains, etc.
- The apparatus shall not be exposed to dripping or splashing and no objects filled with liquids, such as vases, shall be placed on the apparatus.
- This mark indicates a risk of electric shock.
- To prevent injury, this apparatus must be securely attached to the floor/wall in accordance with the installation instructions.
- Danger of explosion if the battery is incorrectly replaced. Replace only with the same or equivalent types.
- The battery (battery or batteries or battery pack) shall not be exposed to excessive heat such as sunshine, fire or the like
- Excessive sound pressure from earphones and headphones can cause hearing loss.
 Listening to music at high volume levels and for extended durations can damage one's hearing.

- In order to reduce the risk of damage to hearing, one should lower the volume to a safe, comfortable level, and reduce the amount of time listening at high levels.
- The mains plug or appliance coupler is used as disconnect device, it shall remain readily
- When not in use and during movement, please take care of the power cord set, e.g. tie up the power cord set with cable tie or something like that. It shall be free from sharp edges or similar which can cause abrasion of the power cord set. When put into use again, please make sure the power cord is not damaged. The absence of a light indication on the apparatus does not mean that it is fully disconnected from the mains. To disconnect the apparatus completely, the mains plug must be pulled out.
- Attention should be drawn to environmental aspects of battery disposal.
- No naked flame sources, such as lighted candles, should be placed on the apparatus.
- o To prevent the spread of fire, keep candles or other open flames away from this product at all
- Equipment with this symbol is a Class II or double insulated electrical appliance. It has been designed in such a way that it does not require a safety connection to electrical earth.

Precaution

- Never try to open the device. It is dangerous to touch the inside of the device due to high voltages and possible electrical hazards.
- Opening the device will void the warranty of the product. Refer all maintenance or servicing to suitably qualified personnel.
- When you are connecting cables, be sure that the device is disconnected from the mains supply voltage. Wait a few seconds after switching off the device before you move the device or disconnect any equipment.
- It is a necessity that you only use an approved extension and compatible wiring that is suitable
 for the electrical power consumption of the installed equipment. Please ensure that the electrical
 power supply corresponds with the voltage on the electrical

Declaration of conformity


Hereby, Strong declares that the equipment is in compliance with Directive 2014/53/EU.
 The full text of the EU declaration of conformity is available at the following internet address https://www.strong.tv/en/Doc

Operating Environment

- Do not install this equipment in a confined space such as a bookcase or similar unit.
- Do not use the set near damp, and cold areas, protect the set from overheating.
- Do not place candles near the opening area, to avoid flammable foreign material from entering the device
- Keep away from direct sunlight
- Do not use the set near dust place

WEEE Directive

X Correct Disposal of this product. This marking indicates that this product should not be disposed with other household wastes throughout the EU. To prevent possible harm to the environment or human health from uncontrolled waste disposal, recycle it responsibly to promote the sustainable reuse of material resources. To return your used device, please use the return and collection systems or contact the retailer where the product was purchased. They can take this product for environmentally safe recycling.



Advice and support

Do you have any questions? -We are pleased to help you!

Personal advice

In our shop in Contern 6, rue Goell L-5326 Contern Monday – Friday: 8:15 am – 6:00 pm

Hotline

Phone: 424411-1

Mo - Fri: 8:15 am - 6:00 pm

Email: info@vo.lu Web: www.vo.lu

